*D LANDSCAPE DEPOT.IO



ALUSTYLE Lawn and Path Edging

Description:

A contemporary product for the provision of a clean separation between lawns and planted areas or as an alternative solution to kerbed edging on gravel pathways.

Alustyle edging is quick and easy to install, is strong and durable and provides an attractive finish to any landscape setting.



Applications:

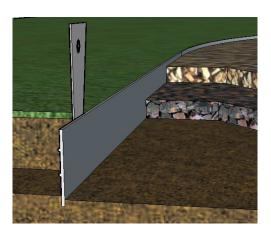
- Gravel Pathways
- Soft Landscaping
- Lawns and Borders
- Straight Edges
- Curved Edges

Features:

- Does not rust, rot, or crack
- Frost resistant
- Permanent installation
- Light and flexible
- Easy to install
- Easy to cut

- Environmentally friendly
- 100% recyclable
- Variable fixing Points
- Non toxic
- Non magnetic
- Non sparking






LANDSCAPEDEPOT.IE

W: landscapedepot.ieE: Info@landscapedepot.ie

Ph: 01 4512608

Landscape Depot Bally mana Lane Kiltipper Dublin 24 D24 T9FE





LD

Landscape Products for Sustainable Cities

ALUSTYLE Lawn and Path Edging

Specifications:


Length	Height	Thickness	Color	Stakes/Length
2,30 lm	100 mm	3 mm	Natural	3
2,30 lm	100 mm	3 mm	Brown	3

Composition: Aluminium 6060/63 A

Colours:

Natural

Brown





Fixing method: 3 galvanised steel stakes. 30.5cm long x 3mm thick which are attached.



LANDSCAPEDEPOT.IE

W: landscapedepot.ieE: Info@landscapedepot.ie

Ph: 01 4512608

Landscape Depot Bally mana Lane Kiltipper Dublin 24 D24 T9FE